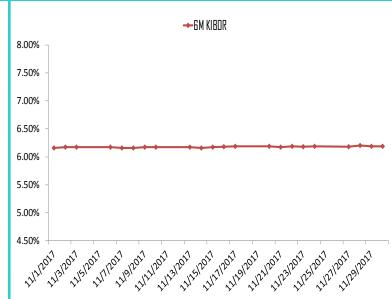


# **Market Review**

#### **Debt Market Review:**

- Benchmark lending rate 6m KIBOR increased 0.02% to 6.19% over the month. The latest weighted average yields for T-Bills stand at 5.99% and 6.01% for 3m and 6m papers respectively, whereas 12m bids were rejected. Furthermore, The State Bank of Pakistan maintained the policy rate at 5.75%.
- CPI for the outgoing month was 4.0% compared to 3.8% for the previous month.





# **Equity Market Review:**

- KSE-100 Index increased by 1.00% over the month to end at 40,010 points. Average daily volume decreased to 63m shares traded against 74m last month. Foreign selling of about US\$52m (net) was witnessed over the month.
- The stock exchange witnessed subdued activity during the month of November. Investors remained on the sidelines owing to deteriorating political landscape. Furthermore, Pakistan weight in the MSCI emerging market index decreased from 0.14% to 0.10% causing substantial foreign selling.

## **Currency & Commodity Review:**

- The USD weakened over the month, closing at 107.40 in the open market.
- Average crude prices (Brent and WTI) increased approximately 3.13% from the previous month to end at US\$59.67 per barrel.

# Managed Growth Fund (MGF)

## **Fund Objective:**

MGF aims to provide stable returns with low volatility and a low to moderate risk profile.

It holds a diversified asset mix that includes government securities, bank deposits, and corporate debt securities, as well as equities with strong fundamentals, attractive yields, and sustainable growth.

## **Fund Information:**

Assets Under Management	PKR 90.22 billion
Launch Date	18/03/1994
Bid Price At Inception	95.00
Bid Price (Current)	1620.25
Category	Balanced
Pricing Mechanism	Daily (Forward)
Fund Management Charge	1.5% per annum
Pricing Days	Monday-Friday
Risk Profile	Low to Moderate

### **Fund Performance:**

One-Year Return	-2.07%
Three-year Annualised Return	7.97%
Five-Year Annualised Return	7.32 <i>7</i> 6 11.11%
Cumulative Return Since Inception	1605.53%
Annualised Return Since Inception	12.70%

All returns above are net of fund management charge

# MGF Bid Price and Returns: 2,000.00 15.00% 1,800.00 14.00% 1,600.00 13.00% 1.400.00 12 00% 1,200.00 11.00%

10.00%

9.00%

31/2/2026 31/3/2017

30/6/2016 30/9/2016

#### **Asset Allocation:**

1,000.00

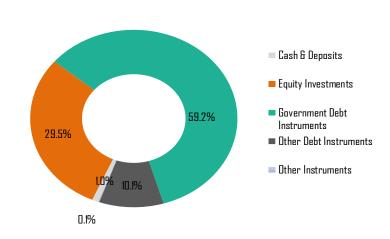
800.00

-MGF Bid Price (LHS)

30/9/2014

-MGF Annualised Return Since Inception (RHS)

31/2/2014 31/3/2015 30/6/2015 30/9/2015 31/2/2015 313/2016



Equity Investments:	
Banks	14.12%
Automobile and Parts	12.06%
Oil and Gas Producers	11.84%
Construction and Materials	10.65%
Industrial Metals & Mining	8.07%
Other Sectors	43 77%

# **Aitemad Growth Fund (AGF)**

## **Fund Objective:**

AGF aims to provide reasonable total returns with a moderate risk target.

AGF invests in Shariah-compliant (i) deposits, (ii) Certificates of Investment (COI), (iii) government and corporate sukuk, and (iv) equities

#### **Fund Information:**

Assets Under Management	PKR3.31 billion
Launch Date	22/02/2008
Bid Price At Inception	475.00
Bid Price (Current)	1,292.32
Category	Balanced
Pricing Mechanism	Daily (Forward)
Fund Management Charge	1.5% per annum
Pricing Days	Monday-Friday
Risk Profile	Moderate

## **Fund Performance:**

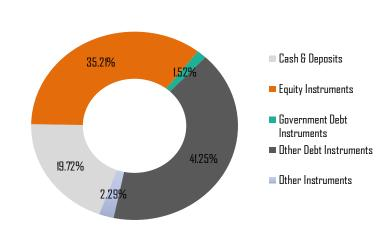
One-Year Return	-4.28%
Three-year Annualised Return	9.57%
Five-Year Annualised Return	11.44%
Cumulative Return Since Inception	172.07%
Annualised Return Since Inception	10.78%

All returns above are net of fund management charge

#### **AGF Bid Price and Returns:**



## **Asset Allocation:**



Cash & Deposits	19.72%
Equity Investment Instruments	35.21%
Government Debt Instruments	1.52%
Other Debt Instruments	41.25%
Other Instruments	2.29%

# **Guaranteed Growth Fund (GGF)**

#### **Fund Objective:**

GGF is a low-risk fund that offers capital protection along with growth preservation — GGF guarantees that bid price will not fall.

GGF invests only in short-term government and corporate debt Instruments, term deposits, and cash.

#### **Fund Information:**

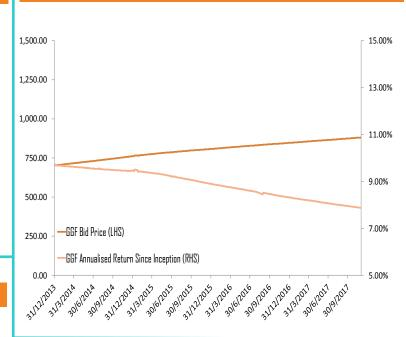
Assets Under Management PKR 1.56 billion Launch Date 07/10/2009 **Bid Price At Inception** 475.00 Bid Price (Current) 881.33 Capital Protection with Category **Growth Preservation** Pricina Mechanism Daily (Forward) Fund Management Charge 1.5% per annum Pricing Days Monday-Friday Risk Profile Low

#### **Fund Performance:**

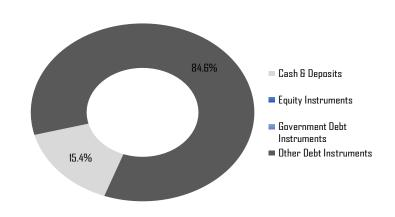
One-Year Return	4.44%
Three-year Annualised Return	5.24%
Cumulative Return Since Inception	85.54%
Annualised Return Since Inception	7.88%

All returns above are net of fund management charge

#### **GGF Bid Price and Returns:**



#### **Asset Allocation:**



Cash & Deposits	15.4%
Equity Investments	0.0%
Government Debt Instruments	0.0%
Other Debt Instruments	84.6%

# Takaful Growth Fund (TGF)

## **Fund Objective:**

TGF aims to provide stable returns with low volatility and a low to moderate risk profile.

TGF invests in Shariah-compliant (i) deposits, (ii) Certificates of Investment (COI), (iii) government and corporate sukuk, and (iv) equties.

# **Fund Information:**

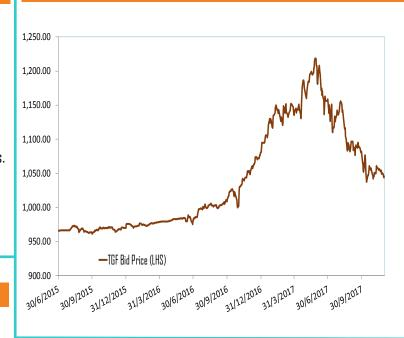
Assets Under Management	PKR 2.02billion
Launch Date	01/02/2015
Bid Price At Inception	950.00
Bid Price (Current)	1041.85
Category	Balanced
Pricing Mechanism	Daily (Forward)
Fund Management Charge	1.5% per annum
Pricing Days	Monday-Friday
Risk Profile	Moderate

#### **Fund Performance:**

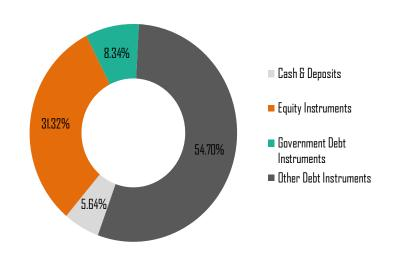
One-Year Return	-0.30%
Cumulative Return Since Inception	10.07%

All returns above are net of fund management charge

## TGF Bid Price and Returns:



#### **Asset Allocation:**



Cash & Deposits	5.64%
Equity Investments	31.32%
Government Debt Instruments	8.34%
Other Debt Instruments	54.70%