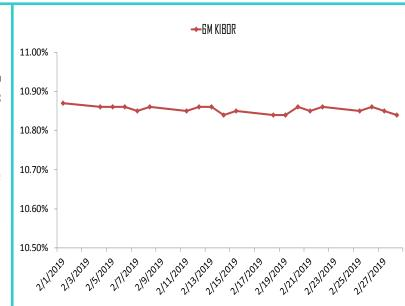


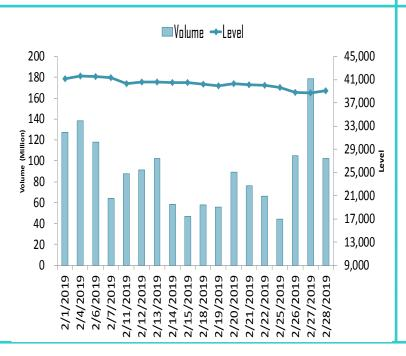
## February 2019

## **Market Review**

#### **Debt Market Review:**

- Benchmark lending rate 6m KIBOR increased 0.09% to 10.84% over the month. The latest weighted average yield for T-Bills stand at 10.55% % for 3m, whereas bids for 6m paper were rejected and 12m paper were not received.
- CPI for the outgoing month was 8.2% compared to 7.2% for the previous month.





## **Equity Market Review:**

- KSE-100 Index decreased by 4.3% over the month to end at 39,054 points. Average daily volume increased over the last month to 89.39 mn. Foreign buying of about US\$ 32m (net) was witnessed over the month.
- The index declined over the month mainly due to tension between India and Pakistan after the Pulwama attack. Furthermore, companies reported unimpressive earnings for December 2018 given steep interest rate hike and rupee devaluation.

## **Currency & Commodity Review:**

- The USD increased over the month, closing at 139.84 in the open market.
- Average crude prices increased approximately 7.2% from the previous month to end at US\$54.99(WTI) and US\$63.96 (Brent) per barrel.

## February 2019

# EFU LIFE ASSURANCE LTD INVESTMENT MATTERS

## Managed Growth Fund (MGF)

## Fund Objective:

MGF aims to provide stable returns with low volatility and a low to moderate risk profile.

It holds a diversified asset mix that includes government securities, bank deposits, and corporate debt securities, as well as equities with strong fundamentals, attractive yields, and sustainable growth.

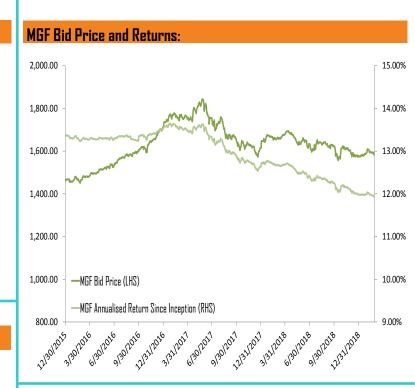
## **Fund Information:**

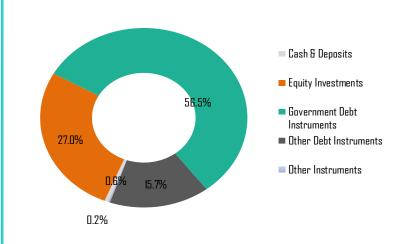
Assets Under Management	PKR 95.4 billion
Launch Date	18/03/1994
Bid Price At Inception	95.00
Bid Price (Current)	1589.94
Category	Balanced
Pricing Mechanism	Daily (Forward)
Fund Management Charge	1.5% per annum
Pricing Days	Monday-Friday
Risk Profile	Low to Moderate

## **Fund Performance:**

Calendar Year To Date	0.75%
One-Year Return	-4.05%
Three-year Annualised Return	2.80%
Five-Year Annualised Return	7.43%
Cumulative Return Since Inception	1573.62%
Annualised Return Since Inception	11.95%

All returns above are net of fund management charge





Cash & Deposits	0.6%
Equity Instruments	27.0%
Government Debt Instruments	56.5%
Other Debt Instruments	15.7%
Other Instruments	0.2%

# EFU LIFE ASSURANCE LTD

# INVESTMENT MATTERS

## February 2019

# **Aitemad Growth Fund (AGF)**

## **Fund Objective:**

AGF aims to provide reasonable total returns with a moderate risk target.

AGF invests in Shariah-compliant (i) deposits, (ii) Certificates of Investment (COI), (iii) government and corporate sukuk, and (iv) equities.

## **Fund Information:**

Assets Under Management	PKR 4.45 billion
Launch Date	22/02/2008
Bid Price At Inception	475.00
Bid Price (Current)	1,281.38
Category	Balanced
Pricing Mechanism	Daily (Forward)
Fund Management Charge	1.5% per annum
Pricing Days	Monday-Friday
Risk Profile	Moderate

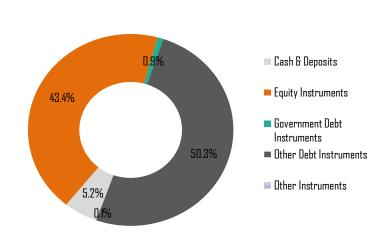
## **Fund Performance:**

Calendar Year To Date	-1.30%
One-Year Return	-2.45%
Three-year Annualised Return	3.72%
Five-Year Annualised Return	7.42%
Cumulative Return Since Inception	169.76%
Annualised Return Since Inception	9.42%

All returns above are net of fund management charge

### **AGF Bid Price and Returns:**





Cash & Deposits	5.2%
Equity Instruments	43.5%
Government Debt Instruments	0.90%
Other Debt Instruments	50.3%
Other Instruments	0.1%

# February 2019

# EFU LIFE ASSURANCE LTD INVESTMENT MATTERS

## Guaranteed Growth Fund (GGF)

### **Fund Objective:**

GGF is a low-risk fund that offers capital protection along with growth preservation — GGF guarantees that bid price will not fall.

GGF invests only in short-term government and corporate debt Instruments, term deposits, and cash.

### **Fund Information:**

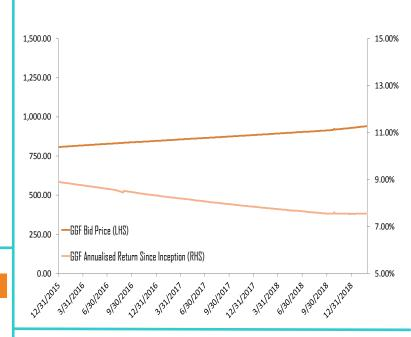
PKR 1.93 billion Assets Under Management Launch Date 07/10/2009 475.00 **Bid Price At Inception** Bid Price (Current) 941.74 Capital Protection with Category **Growth Preservation** Pricing Mechanism Daily (Forward) Fund Management Charge 1.5% per annum Pricing Days Monday-Friday Risk Profile Low

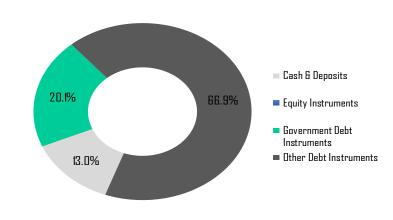
#### **Fund Performance:**

Calendar Year To Date	1.28%
One-Year Return	5.70%
Three-year Annualised Return	4.96%
Cumulative Return Since Inception	98.26%
Annualised Return Since Inception	7.55%

All returns above are net of fund management charge

## **GGF Bid Price and Returns:**





Cash & Deposits	13.0%
Equity Investments	0.0%
Government Debt Instruments	20.11%
Other Debt Instruments	66.9%

# EFU LIFE ASSURANCE LTD INVESTMENT MATTERS

## Takaful Growth Fund (TGF)

## **Fund Objective:**

TGF aims to provide stable returns with low volatility and a low to moderate risk profile.

TGF invests in Shariah-compliant (i) deposits, (ii) Certificates of Investment (COI), (iii) government and corporate sukuk, and (iv) equties.

## **Fund Information:**

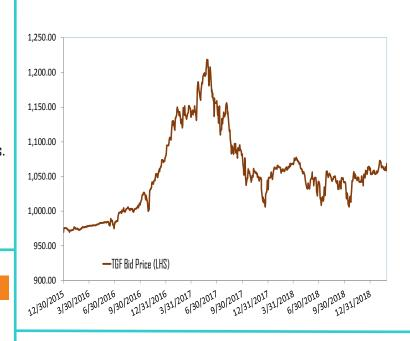
Assets Under Management	PKR 3.4 billion
Launch Date	01/02/2015
Bid Price At Inception	950.00
Bid Price (Current)	1068.34
Category	Balanced
Pricing Mechanism	Daily (Forward)
Fund Management Charge	1.5% per annum
Pricing Days	Monday-Friday
Risk Profile	Moderate

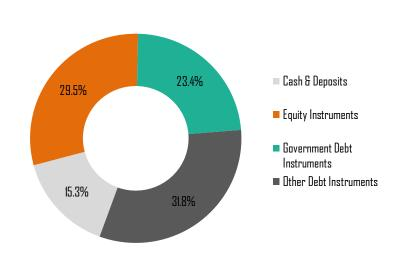
### **Fund Performance:**

Calendar Year To Date	0.60%
One-Year Return	0.96%
Cumulative Return Since Inception	12.46%

All returns above are net of fund management charge

## TGF Bid Price and Returns:





Cash & Deposits	15.3%
Equity Investments	29.5%
Government Debt Instruments	4.03%
Other Debt Instruments	51.85%

# EFU LIFE ASSURANCE LTD INVESTMENT MATTERS

## **Aggressive Fund (AF)**

## Fund Objective:

AF aims to provide superior risk-adjusted returns and has as aggressive risk profile.

AF invests in (i) equities (ii) deposits, and (iii) government and corporate debt instruments.

## **Fund Information:**

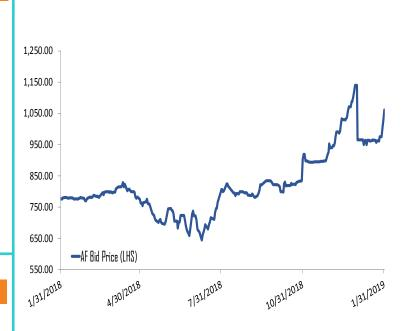
Launch Date	04/04/2017
Bid Price At Inception	950.00
Bid Price (Current)	1069.11
Category	Aggressive
Pricing Mechanism	Daily (Forward)
Fund Management Charge	1.5% per annum
Pricing Days	Monday-Friday
Risk Profile	High

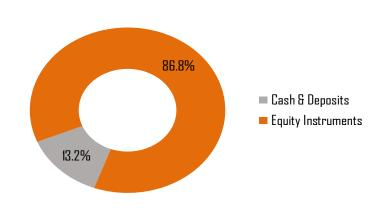
## **Fund Performance:**

Calendar Year To Date	-6.16%
One-Year Return	38.85%
Annualised Return Since Inception	6.40%

All returns above are net of fund management charge

## **AF Bid Price and Returns:**





Cash & Deposits	13.2%
Equity Investments	86.8%
Government Debt Instruments	0%
Other Debt Instruments	0%

# EFU LIFE ASSURANCE LTD INVESTMENT MATTERS

# Takaful Aggressive Fund (TAF)

## Fund Objective:

TAF aims to provide superior Shariah-compliant risk-adjusted returns and has an aggressive risk profile.

TAF invests in Shariah-compliant (i) equities, (ii) deposits, (iii) government and corporate sukuk, and (iv) Certificates of Investment (COI).

## **Fund Information:**

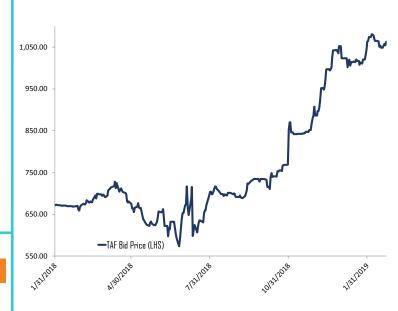
Launch Date	04/04/2017
Bid Price At Inception	950.00
Bid Price (Current)	1069.19
Category	Aggressive
Pricing Mechanism	Daily (Forward)
Fund Management Charge	1.5% per annum
Pricing Days	Monday-Friday
Risk Profile	High

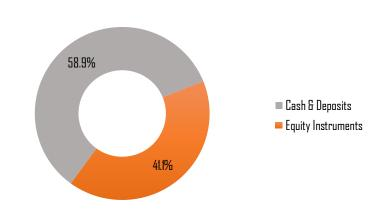
## **Fund Performance:**

Calendar Year To Date	1.63%
One-Year Return	62.19%
Annualised Return Since Inception	5.51%

All returns above are net of fund management charge

## **TAF Bid Price and Returns:**





Cash & Deposits	58.9%
Equity Investments	41.1%
Government Debt Instruments	0%
Other Debt Instruments	0%