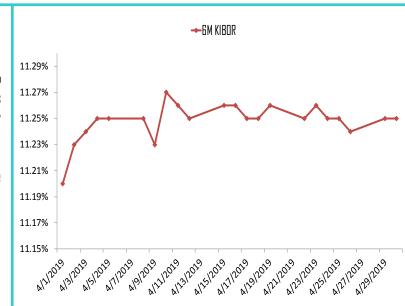
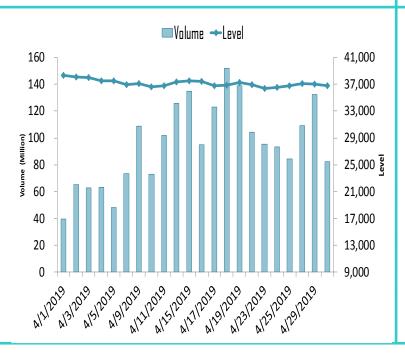


## **Market Review**

#### **Debt Market Review:**

- Benchmark lending rate 6m KIBOR increased 0.15% to 11.25% over the month. The latest weighted average yield for T-Bills stand at 10.98% for 3m, whereas bids for 6m and 12m paper were rejected.
- CPI for the outgoing month was 8.8% compared to 9.4% for the previous month.





#### **Equity Market Review:**

- KSE-100 Index decreased by 4.8% over the month to end at 36,784 points. Average daily volume increased over the last month to 95.73 mn. Foreign buying of about US\$ 3.6 mn (net) was witnessed over the month.
- Lack of clarity on macroeconomic policies and delays in IMF programme negotiations led to a steep decline in the index. KSE-100 calendar year to date return is -0.8% erasing all gains made during the year.

#### **Currency & Commodity Review:**

- The USD increased over the month, closing at 142.55 in the open market.
- Average crude prices increased approximately 6.2% from the previous month to end at US\$63.83 (WTI) and US\$72.19 (Brent) per barrel.

# EFU LIFE ASSURANCE LTD INVESTMENT MATTERS

## Managed Growth Fund (MGF)

## Fund Objective:

MGF aims to provide stable returns with low volatility and a low to moderate risk profile.

It holds a diversified asset mix that includes government securities, bank deposits, and corporate debt securities, as well as equities with strong fundamentals, attractive yields, and sustainable growth.

#### **Fund Information:**

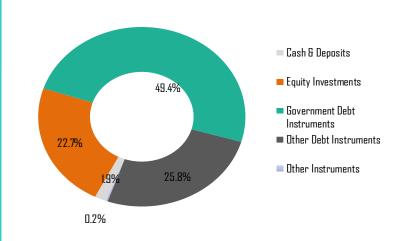
Assets Under Management	PKR 95.2 billion
Launch Date	18/03/1994
Bid Price At Inception	95.00
Bid Price (Current)	1586.42
Category	Balanced
Pricing Mechanism	Daily (Forward)
Fund Management Charge	1.5% per annum
Pricing Days	Monday-Friday
Risk Profile	Low to Moderate

#### **Fund Performance:**

Calendar Year To Date	0.53%
One-Year Return	-5.39%
Three-year Annualised Return	1.83%
Five-Year Annualised Return	6.58%
Cumulative Return Since Inception	1569.91%
Annualised Return Since Inception	11.85%

All returns above are net of fund management charge

#### MGF Bid Price and Returns: 2,000.00 15.00% 1,800.00 14.00% 1,600.00 13.00% 1,400.00 12.00% 1,200.00 11.00% 1,000.00 10.00% -MGF Bid Price (LHS) -MGF Annualised Return Since Inception (RHS) 800.00 9.00% 3/3/2018 . 9/30/2016 27377076 12/31/2017 1- 6/30/2018 3/31/2017 9/30/2017 6/30/2017 013012018 313112018 313112018



Cash & Deposits	1.9%
Equity Instruments	22.7%
Government Debt Instruments	49.4%
Other Debt Instruments	25.8%
Other Instruments	0.2%

# EFU LIFE ASSURANCE LTD INVESTMENT MATTERS

## **Aitemad Growth Fund (AGF)**

#### **Fund Objective:**

AGF aims to provide reasonable total returns with a moderate risk target.

AGF invests in Shariah-compliant (i) deposits, (ii) Certificates of Investment (COI), (iii) government and corporate sukuk, and (iv) equities

#### **Fund Information:**

Assets Under Management	PKR 4.5 billion
Launch Date	22/02/2008
Bid Price At Inception	475.00
Bid Price (Current)	1,259.72
Category	Balanced
Pricing Mechanism	Daily (Forward)
Fund Management Charge	1.5% per annum
Pricing Days	Monday-Friday
Risk Profile	Moderate

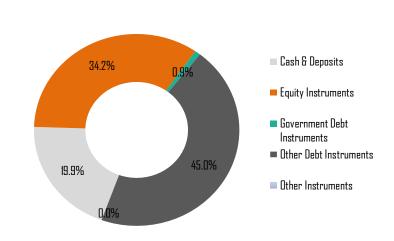
#### **Fund Performance:**

Calendar Year To Date	-2.97%
One-Year Return	-3.85%
Three-year Annualised Return	2.06%
Five-Year Annualised Return	6.67%
Cumulative Return Since Inception	165.21%
Annualised Return Since Inception	9.11%

All returns above are net of fund management charge

#### **AGF Bid Price and Returns:**





Cash & Deposits	19.9%
Equity Instruments	34.2%
Government Debt Instruments	0.9%
Other Debt Instruments	45.0%
Other Instruments	0.0%

# EFU LIFE ASSURANCE LTD INVESTMENT MATTERS

## **Guaranteed Growth Fund (GGF)**

#### **Fund Objective:**

GGF is a low-risk fund that offers capital protection along with growth preservation — GGF guarantees that bid price will not fall.

GGF invests only in short-term government and corporate debt Instruments, term deposits, and cash.

#### **Fund Information:**

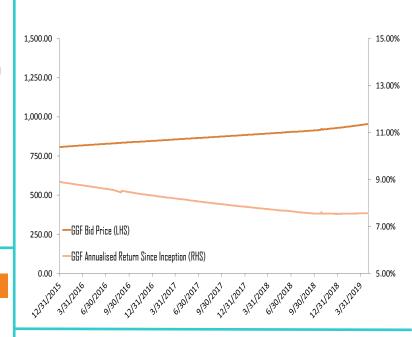
Assets Under Management PKR 2.0 billion Launch Date 07/10/2009 475.00 **Bid Price At Inception** Bid Price (Current) 954.73 Capital Protection with Category **Growth Preservation** Daily (Forward) Pricing Mechanism Fund Management Charge 1.5% per annum Pricing Days Monday-Friday Risk Profile Low

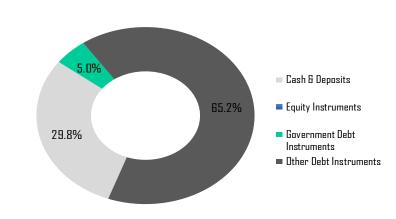
#### **Fund Performance:**

Calendar Year To Date	2.68%
One-Year Return	6.38%
Three-year Annualised Return	5.13%
·	
Cumulative Return Since Inception	101.0%
Annualised Return Since Inception	7.57%
,	

All returns above are net of fund management charge

#### **GGF Bid Price and Returns:**





Cash & Deposits	29.8%
Government Debt Instruments	5.0%
Other Debt Instruments	65.2%

# EFU LIFE ASSURANCE LTD INVESTMENT MATTERS

## Takaful Growth Fund (TGF)

#### **Fund Objective:**

TGF aims to provide stable returns with low volatility and a low to moderate risk profile.

TGF invests in Shariah-compliant (i) deposits, (ii) Certificates of Investment (COI), (iii) government and corporate sukuk, and (iv) equties.

## **Fund Information:**

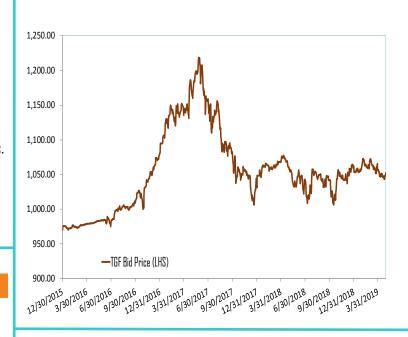
Assets Under Management	PKR 3.5 billion
Launch Date	01/02/2015
Bid Price At Inception	950.00
Bid Price (Current)	1051.93
Category	Balanced
Pricing Mechanism	Daily (Forward)
Fund Management Charge	1.5% per annum
Pricing Days	Monday-Friday
Risk Profile	Moderate

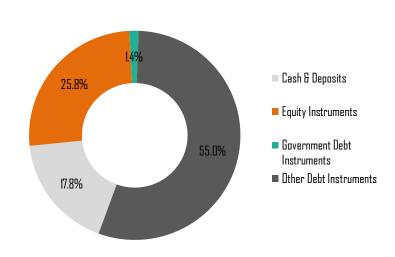
#### **Fund Performance:**

Calendar Year To Date	-0.95%
One-Year Return	-0.84%
Cumulative Return Since Inception	10.73%

All returns above are net of fund management charge

#### TGF Bid Price and Returns:





Cash & Deposits	17.8%
Equity Investments	25.8%
Government Debt Instruments	1.4%
Other Debt Instruments	55.0%

# EFU LIFE ASSURANCE LTD INVESTMENT MATTERS

## **Aggressive Fund (AF)**

## Fund Objective:

AF aims to provide superior risk-adjusted returns and has as aggressive risk profile.

AF invests in (i) equities (ii) deposits, and (iii) government and corporate debt instruments.

## **Fund Information:**

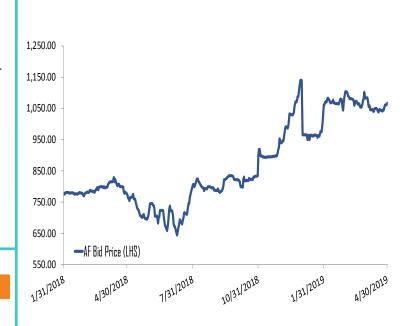
Launch Date	04/04/2017
Bid Price At Inception	950.00
Bid Price (Current)	1066.3
Category	Aggressive
Pricing Mechanism	Daily (Forward)
Fund Management Charge	1.5% per annum
Pricing Days	Monday-Friday
Risk Profile	High

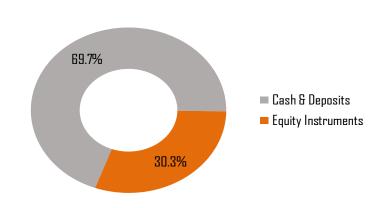
#### **Fund Performance:**

Calendar Year To Date	-6.41%
One-Year Return	35.79%
Annualised Return Since Inception	5.73%

All returns above are net of fund management charge

## **AF Bid Price and Returns:**





Cash & Deposits	69.7%
Equity Investments	30.3%
Government Debt Instruments	0%
Other Debt Instruments	0%

# EFU LIFE ASSURANCE LTD INVESTMENT MATTERS

# Takaful Aggressive Fund (TAF)

## Fund Objective:

TAF aims to provide superior Shariah-compliant risk-adjusted returns and has an aggressive risk profile.

TAF invests in Shariah-compliant (i) equities, (ii) deposits, (iii) government and corporate sukuk, and (iv) Certificates of Investment (COI).

## **Fund Information:**

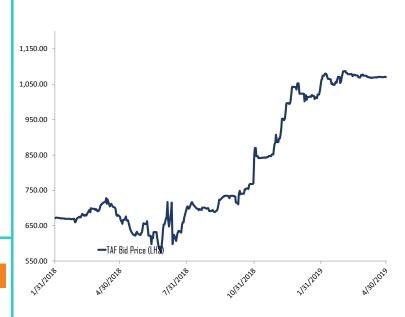
Launch Date	04/04/2017
Bid Price At Inception	950.00
Bid Price (Current)	1070.23
Category	Aggressive
Pricing Mechanism	Daily (Forward)
Fund Management Charge	1.5% per annum
Pricing Days	Monday-Friday
Risk Profile	High

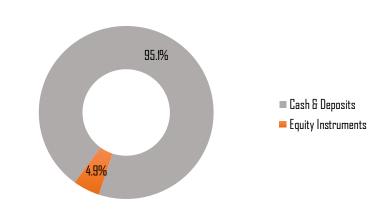
#### **Fund Performance:**

Calendar Year To Date	1.73%
One-Year Return	55.33%
Annualised Return Since Inception	5.05%

All returns above are net of fund management charge

## **TAF Bid Price and Returns:**





Cash & Deposits	95.1%
Equity Investments	4.9%
Government Debt Instruments	0%
Other Debt Instruments	0%