

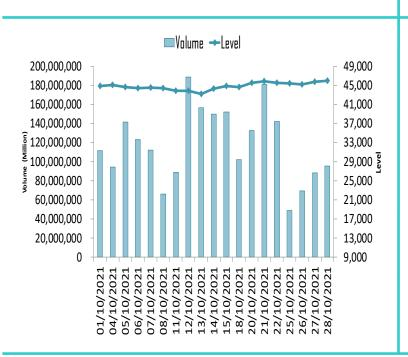
INVESTMENT MATTERS

October 2021

Market Review

Debt Market Review:

- Benchmark lending rate 6m KIBOR increased by 0.71% to 8.86% over the month. The latest weighted average yield for T-Bills stand at 8.38% and 8.50% for 3m and 6m.
- CPI for the outgoing month was 9.20% compared to 8.98% for the previous month.



Currency & Commodity Review:

- The USD increased over the month, closing at PKR 172.15 in the open market.
- Average crude prices increased approximately 10% from the previous month to end at US\$82.78 (WTI) & \$83.40 (Brent) per barrel.



Equity Market Review:

 KSE-100 Index increased by 2.86% over the month to end at 46,184 points. Average daily volume decreased over the last month to 119m. Foreign selling of about US\$ 30.86 Million (net) was witnessed over the month.

October 2021

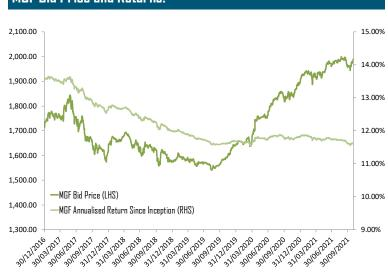
Managed Growth Fund (MGF)

Fund Objective:

Fund Information:

MGF aims to provide stable returns with low volatility and a low to moderate risk profile.

It holds a diversified asset mix that includes government securities, bank deposits, and corporate debt securities, as well as equities with strong fundamentals, attractive yields, and sustainable growth.



MGF Bid Price and Returns:

Asset Allocation:

PKR 123.12 billion Assets Under Management Launch Date 18/03/1994 95.00 Bid Price At Inception Cash 1,989,96 Bid Price (Current) Balanced Category Equity Investments 60.1% Daily (Forward) Pricing Mechanism Government Debt 26.1% 1.5% per annum Instruments Management Fee Term Deposits and TFC's Monday-Friday Pricing Days 12.2% Risk Profile Low to Moderate Fund Performance: Calendar YTD Return 4.93% One-Year Return 8.98% 6 7.10% Three-year Annualised Return 6 Five-Year Annualised Return 4.52%

Cumulative Return Since Inception Annualised Return Since Inception

*All returns above are net of charges

1994.70%

11.63%

Cash	1.6%
Equity Investments	26.1%
Government Debt Instruments	60.1%
Term Deposits and TFC's	12.2%

October 2021

Aitemad Growth Fund (AGF)

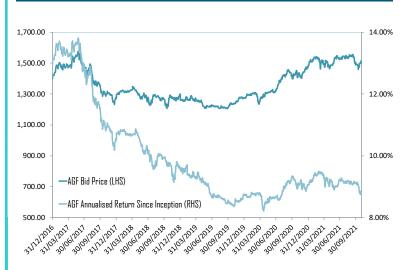
Fund Objective:

Fund Information:

AGF aims to provide reasonable total returns with a moderate risk target.

AGF invests in Shariah-compliant

(i) deposits, (ii) Certificates of Investment (COI), (iii) government and corporate sukuk, and (iv) equities.



Assets Under Management Launch Date Bid Price At Inception Bid Price (Current) Category Pricing Mechanism Management Fee Pricing Days Risk Profile	PKR 6.72 billion 22/02/2008 475.00 1,515.63 Balanced Daily (Forward) 1.5% per annum Monday-Friday Low to Moderate	37.0% 77.5% 20.3% 25.2%	 Cash Islamic Equity Instruments Islamic Government Sukuk Islamic Deposits and Sukuk
Fund Performance:			
Calendar YTD Return One-Y ear Return Three-year Annualised Return Five-Y ear Annualised Return Cumulative Return Since Inception Annualised Return Since Inception	2.56% 7.84% 5.68% 3.64% 219.08% 8.84%	Cash Islamic Equity Instruments Islamic Government Sukuk Islamic Deposits and Sukuk	20.3% 37.0% 17.5% 25.2%

*All returns above are net of charges

AGF Bid Price and Returns:

Asset Allocation:

October 2021

Guranteed Growth Fund (GGF)

Fund Objective:

GGF is a low-risk fund that offers capital protection along with growth preservation — GGF guarantees that bid price will not fall.

GGF invests only in short-term government and corporate debt Instruments, term deposits, and cash.



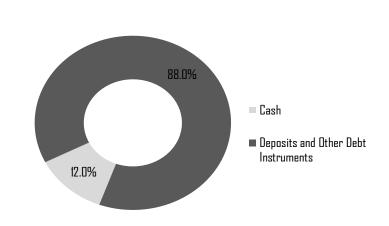
Fund Information:

Assets Under Management	PKR 3.36 billion
Launch Date	07/10/2009
Bid Price At Inception	475.00
Bid Price (Current)	1,165.33
Category	Capital Preservation
Pricing Mechanism	Daily (Forward)
Management Fee	1.5% per annum
Pricing Days	Monday-Friday
Risk Profile	Low

Fund Performance:

Calendar YTD Return	4.55%
One-Year Return	5.68%
Three-year Annualised Return	8.21%
Five-Year Annualised Return	6.74%
Cumulative Return Since Inception	145.33%
A nnualised Return Since Inception	7.72%

Asset Allocation:



Cash	12.0%
Deposits and Other Debt Instruments	88.0%

*All returns above are net of charges

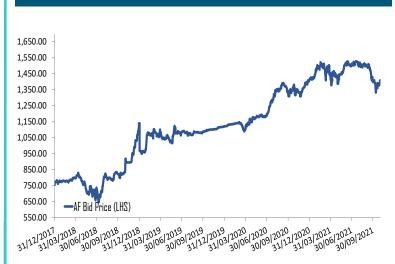
October 2021

Aggressive Fund (AF)

Fund Objective:

AF aims to provide superior risk-adjusted returns and has as aggressive risk profile.

AF invests in (i) equities (ii) deposits, and (iii) government and corporate debt instruments.



Fund Information:		Asset Allocation:	
Assets Under Management Launch Date Bid Price At Inception Bid Price (Current) Category Pricing Mechanism Management Fee Pricing Days Risk Profile	PKR 657.34 Million 04/04/2017 950 1.408.58 Balanced Daily (Forward) 1.5% per annum Monday-Friday Moderate to High	62.6% 7.1% 7.7% 22.7%	 Cash Equity Instruments Government Debt Instruments Term Deposits and TFC's
Fund Performance:			
Calendar YTD Return One-Year Return Annualised Return Since Inception	-0.25% 6.99% 8.98%	Cash Equity Instruments Government Debt Instruments Term Deposits and TFC's	7.1% 62.6% 22.7% 7.7%
*All returns above are net of charges			

AF Bid Price and Returns: